

http://www.k12.wa.us

Class of 2010 State assessment overview

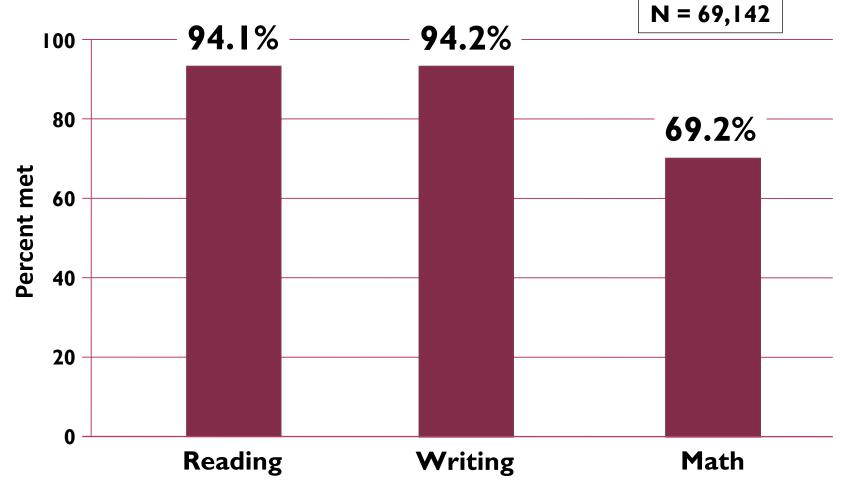
June 16, 2010

State Superintendent Randy Dorn



Math lagging behind reading and writing

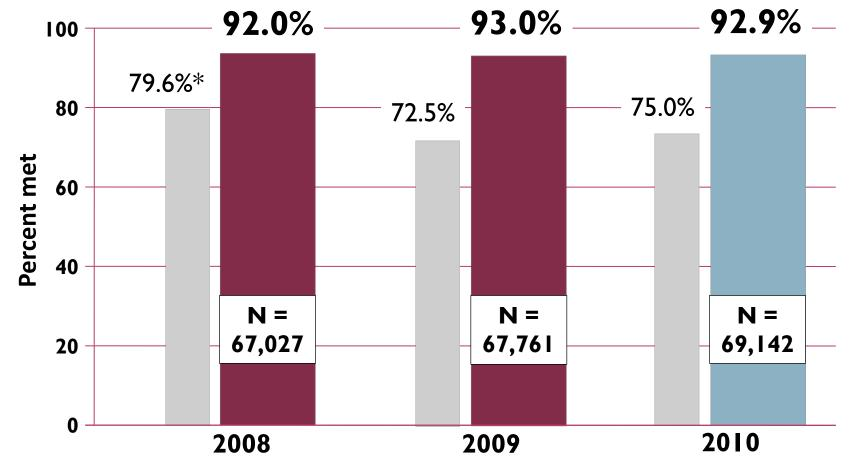
12th graders in Class of 2010 meeting assessment graduation requirement





Three years of testing and graduation

12th graders meeting reading and writing WASL/HSPE, 2008-2010

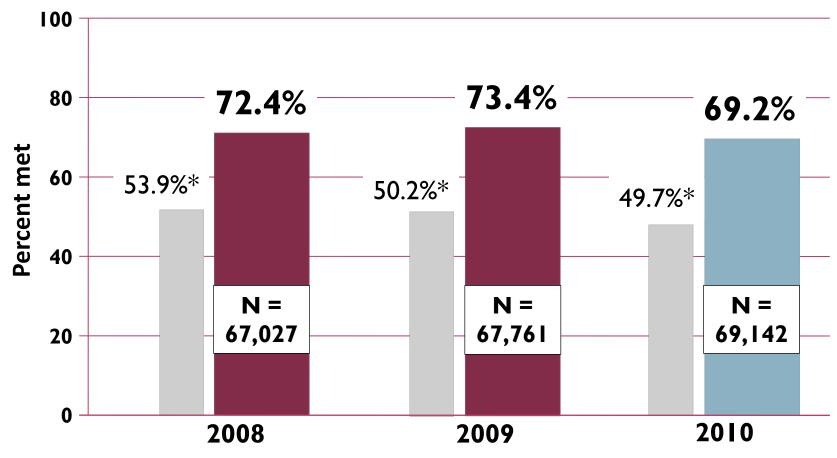






Three years of testing and graduation

12th graders meeting math WASL/HSPE, 2008-2010







The achievement gap persists

Percentage of students meeting standards in reading and writing

Group (12 th graders)	Met Reading & Writing, Class of '08	& Writing, & Writing,	
Amer. Indian/Alaska Nat	85.9%	87.2%	87.0%
Asian	93.4	94.9	93.6
Pacific Islander	86.0	83.2	84.4
African-American/Black	86.8	88.7	88.9
Hispanic	85.5	88.5	88.3
Caucasian	93.4	94.0	94.1
Multiracial	90.8	90.2	90.1
All Students	92.0%	93.0%	92.9%



The achievement gap persists

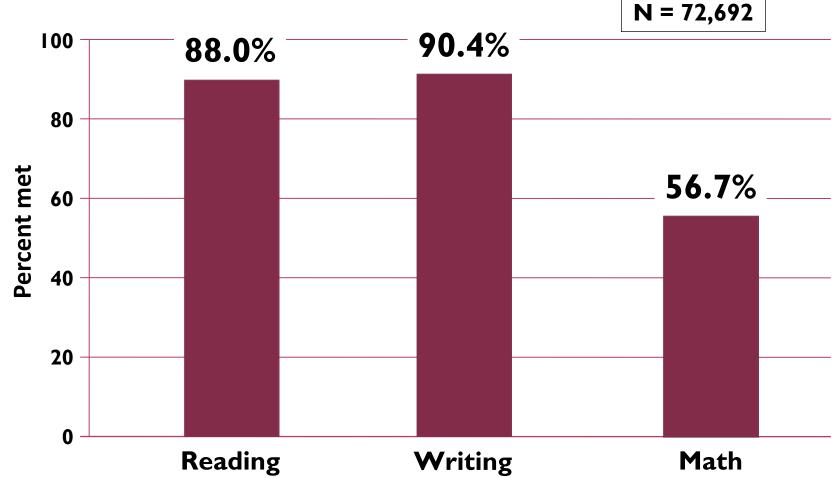
Achievement gap, reading and writing, compared to Caucasian

Group	Achievement gap, Class of '08 Achievement gap, Class of '09		Achievement gap, Class of '10	
Amer. Indian/Alaska Nat	-7.5%	-6.8%	-7.1%	
Asian	0.0	0.9	-0.5	
Pacific Islander	-7.4	-10.8	-9.7	
African-American/Black	-6.6	-5.3	-5.2	
Hispanic	-7.9	-5.5	-5.8	
Caucasian	NA	NA	NA	
Multiracial	-2.6	-3.8	-4.0	
All Students	-1.4%	-1.0%	-1.2%	



11th graders in the Class of 2011

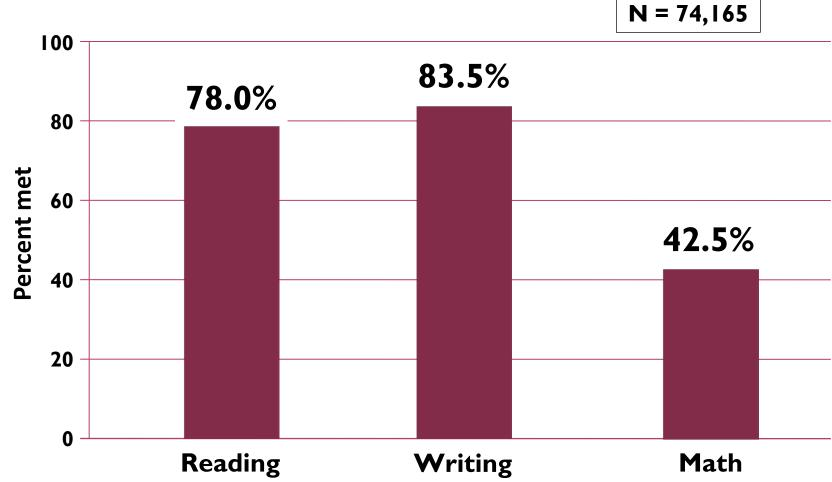
Percent meeting assessment graduation requirement





10th graders in the Class of 2012

Percent meeting assessment graduation requirement





10th graders in Class of 2012

Percent meeting standard, by ethnic/racial group

Group	Percent met, reading	Percent met, writing	Percent met, math	Number of students
Amer. Indian/Alaska Nat	67.1%	74.3%	24.1%	1,679
Asian	82.4	88.0	58.0	6,288
Pacific Islander	57.9	76.4	23.8	554
African-American/Black	65.7	76.9	20.5	3,838
Hispanic	62.2	73.2	21.0	9,932
Caucasian	82.2	86.0	47.4	50,168
Multiracial	76.9	83.7	40.4	1,402
All Students	78.0 %	83.5%	42.5%	74,165*

^{*} A total of 304 students did not provide a racial category. Of that group, 69.4% met reading, 74.3% met writing and 39.1% met math



What's coming next year in math

- Beginning in May/June 2011, end-of-course exams in algebra I/integrated I and geometry/integrated II
- End-of-course exams will be aligned to the recently revised high school math standards
- Students in first- or second-year math will take the appropriate EOC
- ► FAQs, Webinar available at <u>www.k12.wa.us/Mathematics</u>



Graduation requirements

Classes of 2011 and 2012

- Everything remains the same: must pass reading and writing AND pass math or earn two credits of math after 10th grade
- Can pass one of the EOCs next spring to meet math requirement

Classes of 2013 and beyond

- Must pass reading, writing, science and two math EOCs
- Must earn three credits of math



Summer 2010

 Will release scores for AYP purposes in late August/early September

Summer HSPE: August 9-12 Registration deadline is Friday, June 18 Register at www.kl2.wa.us/testregistration



Graduation and the Class of 2011

- Next year's 12th graders should use all options if they haven't yet met the reading, writing or math requirement
 - August HSPE
 - SAT or ACT
 - Collection of Evidence (reading and writing only)
 - ▶ Two credits of math after 10th grade
- IMPORTANT: Spring 2011 high school math results will not be available before graduation ceremonies





All the materials presented today are available online at:

http://www.k12.wa.us